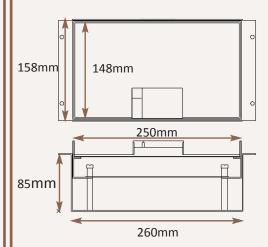
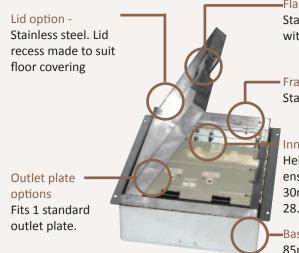
### Standard Finish: M18-ST-TR-SAT





Frame size 250x148mm Base box size 260x158mm Lid recess - advise on order to suit floor covering



Flap option Standard handle and flap with name and logo

#### Frame option

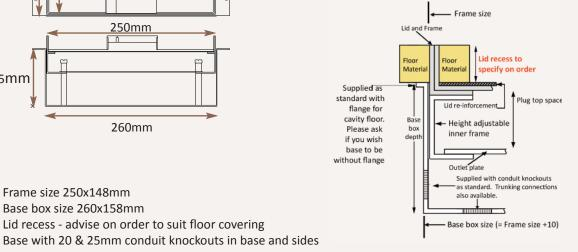
Standard trimless finish

### Inner frame option

Height adjustable inner frame ensures perfect on site levelling. 30mm overall height gives 28.5mm plug top space

## Base box option

85mm deep base 20 & 25mm conduit knockouts



# Other Options for the M18-ST:

M18-ST-FL-SAT	Satin stainless steel I 12.5mm trim flange, recessed lid	
M18-ST-FL-MIR	Mirror Polished stainless 12.5mm trim flange, recessed lid	
M18-ST-TR-MIR	Mirror Polished stainless steel trimless, recessed lid	
MIN-FLTLID	Extra to a flat instead of recessed lid	
MIN-LOCK	Extra to supply lid and frame with a cam lock	
MIN-IP65	Extra to supply the frame as sealed to IP65 when not in use	
SB71RETRO	Retro stlye base box fitting entirely within frame	

