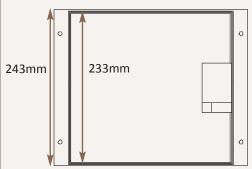
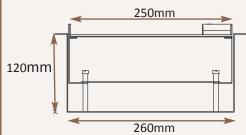
CABLEDUCT

Standard Finish: M22-ST-TR-SAT







Frame size 233x250mm

Base box size 243x260mm

Lid recess - advise on order to suit floor covering

Base with 20 & 25mm conduit knockouts in base and sides

Coutlet plate options Fits 2 standard outlet plates.

Flap optionStandard handle and flap with name and logo

Frame option

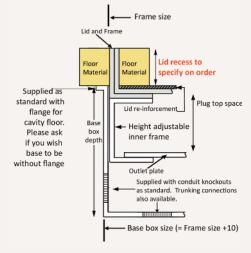
Standard trimless finish

Inner frame option

Height adjustable inner frame ensures perfect on site levelling. 70mm overall height gives 68.5mm plug top space

Base box option

120mm deep base 20 & 25mm conduit knockouts



Other Options for the M22-ST:

	,	
M22-ST-FL-SAT	Satin stainless steel 12.5mm trim flange, recessed lid	
M22-ST-FL-MIR	Mirror Polished stainless steel 12.5mmtrim flange, recessed lid	
M22-ST-TR-MIR	Mirror Polished stainless steel trimless, recessed lid	
MIN-FLTLID	Extra to a flat instead of recessed lid	
MIN-LOCK	Extra to supply lid and frame with a cam lock	
MIN-IP65	Extra to supply the frame as sealed to IP65 when not in use	
SB72RETRO	Retro stlye base box fitting entirely within frame	