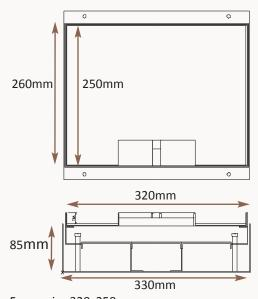


Standard Finish: M38-ST-TR-SAT



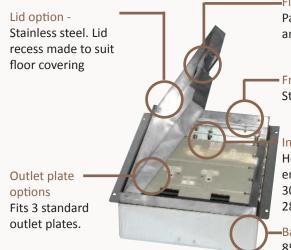


Frame size 320x250mm

Base box size 330x260mm

Lid recess - advise on order to suit floor covering

Base with 20 & 25mm conduit knockouts in base and sides



 Flap option
 Pair of individually opening and sprung closed outlet flaps

Frame option

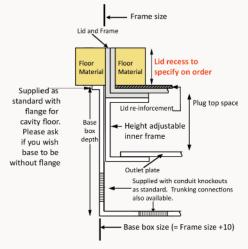
Standard trimless finish

Inner frame option

Height adjustable inner frame ensures perfect on site levelling. 30mm overall height gives 28.5mm plug top space

Base box option

85mm deep base 20 & 25mm conduit knockouts



Other Options for the M38-ST:

M38-ST-FL-SAT

Satin stainless steel 12.5mm trim flange, recessed lid

M38-ST-FL-MIR

Mirror Polished stainless steel 12.5mm trim flange, recessed lid

M38-ST-TR-MIR

Mirror Polished stainless steel trimless, recessed lid

MIN-FLTLID

Extra to a flat instead of recessed lid

MIN-LOCK

Extra to supply lid and frame with a cam lock

MIN-IP65

Extra to supply the frame as sealed to IP65 when not in use

SB73RETRO

Retro stlye base box fitting entirely within frame

