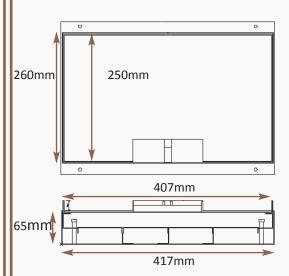
# CABLEDUCT

#### Standard Finish: M46-ST-TR-SAT



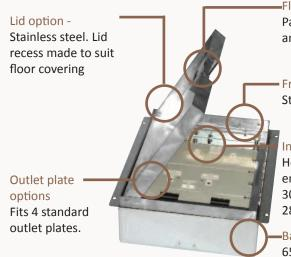


Frame size 407x250mm

Base box size 417x260mm

Lid recess - advise on order to suit floor covering

Base with 20 & 25mm conduit knockouts in base and sides



 Flap option
 Pair of individually opening and sprung closed outlet flaps

#### Frame option

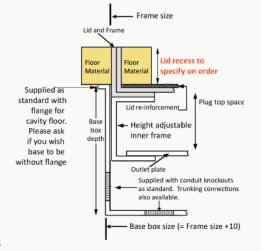
Standard trimless finish

### Inner frame option

Height adjustable inner frame ensures perfect on site levelling. 30mm overall height gives 28.5mm plug top space

### Base box option

65mm deep base 20 & 25mm conduit knockouts



## Other Options for the M46-ST:

ı		
M46-ST-FL-SAT	Satin stainless steel trim flange, recessed lid	
M46-ST-FL-MIR	Mirror Polished stainless steel trim flange, recessed lid	
M46-ST-TR-MIR	Mirror Polished stainless steel trimless, recessed lid	
MIN-FLTLID	Extra to a flat instead of recessed lid	
MIN-LOCK	Extra to supply lid and frame with a cam lock	
MIN-IP65	Extra to supply the frame as sealed to IP65 when not in use	
SB74RETRO	Retro stlye base box fitting entirely within frame	

