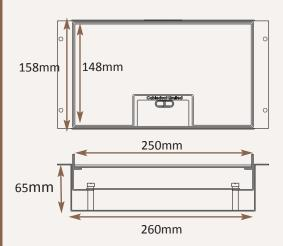
CABLEDUCT

Standard Finish






Frame size 250x148mm

Base box size 260x158mm

Lid recess - advise on order to suit floor covering

Base with 20 & 25mm conduit knockouts in base and sides



Flap option
 Standard handle and flap with name and logo

Frame option

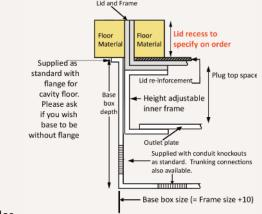
Standard trimless finish

Inner frame option

Height adjustable inner frame ensures perfect on site levelling. 30mm overall height gives 28.5mm plug top space

Base box option

65mm deep base 20 & 25mm conduit knockouts



Frame size

Optional Extras

SBOX-700+ST	Extra to supply box in 2mm stainless steel, with 4mm thick infill plate to withstand larger loads	ARROGERATION DESIGNATION OF A STATE OF A STA
SBOX-700-IP65	Extra to box that is IP65 rated when not in use (note that the standard version is not suitable for wet washing)	Color State of the Color of the
SBOX-700-FL-MIR	Extra to supply lid with a mirror polished outlet flap	
SBOX-700-LOCK	Extra to supply lid and frame with a cam lock	
SBOX-700-FLTLID	Extra to a flat instead of recessed lid	
SBOX-MIRROR	Extra to supply lid with a mirror polished flap and a Mirror polished frame (usually required only on a trim frame)	
SBOX-700-MOUS	Mousehole openings to be used	/ / / / / / / / / / / / / / / / / / /
SB71RETRO	Retro stlye base box fitting entirely within frame	1

