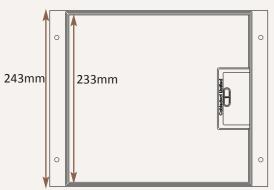
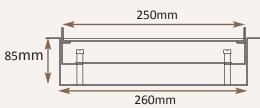
CABLEDUCT

Standard Finish





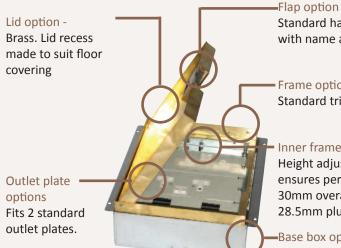


Frame size 233x250mm Base box size 243x260mm

Lid recess - advise on order to suit floor covering Base with 20 & 25mm conduit knockouts in base and sides

Optional Extras





Standard handle and flap with name and logo

Frame option

Standard trimless finish

Inner frame option

Height adjustable inner frame ensures perfect on site levelling. 30mm overall height gives 28.5mm plug top space

Base box option

85mm deep base 20 & 25mm conduit knockouts

