
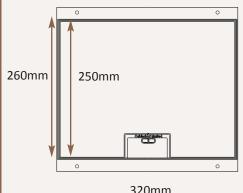
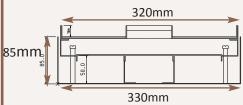
# CABLEDUCT

## Standard Finish





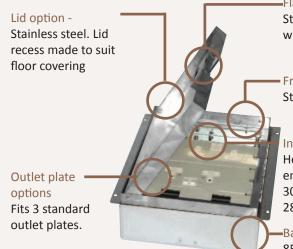


Frame size 320x250mm

Base box size 330x260mm

Lid recess - advise on order to suit floor covering

Base with 20 & 25mm conduit knockouts in base and sides



Flap option
 Standard handle and flap with name and logo

#### Frame option

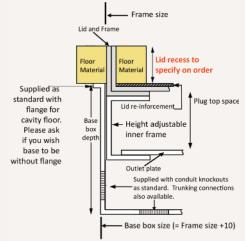
Standard trimless finish

#### Inner frame option

Height adjustable inner frame ensures perfect on site levelling. 30mm overall height gives 28.5mm plug top space

#### Base box option

85mm deep base 20 & 25mm conduit knockouts



### **Optional Extras**

SBOX-700+ST	Extra to supply box in 2mm stainless steel, with 4mm thick infill plate to withstand larger loads	CECAM DESCRIPTION OF THE PROPERTY OF THE PROPE
SBOX-700-IP65	Extra to box that is IP65 rated when not in use  (note that the standard version is not suitable for wet washing)	The state of the s
SBOX-700-FL-MIR	Extra to supply lid with a mirror polished outlet flap	
SBOX-700-LOCK	Extra to supply lid and frame with a cam lock	
SBOX-700-FLTLID	Extra to a flat instead of recessed lid	
SBOX-MIRROR	Extra to supply lid with a mirror polished flap and a Mirror polished frame (usually required only on a trim frame)	
SBOX-700-MOUS	Mousehole openings to be used	
SB74RETRO	Retro stlye base box fitting entirely within frame	1